











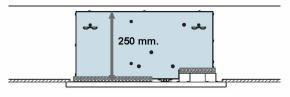






40VMJ 1-Way Cassette type SeriesSpecial Feature


Compact design ultra slim body with a minimum of 250 mm. especially suitable for narrow ceiling places.



Model 12,000-24,000 Btu/Hr.

Housing construct made from galvanized steel, with the assembly easily removable from the basic unit.

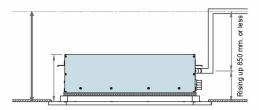
Fresh air intake port for high quality air supply requirement, creates more comfort and healthy environment.



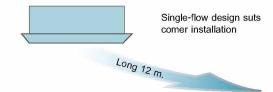
- Auto swing mechanism guarantees even distribution of air flow and better balance of room temperature SWING MODE with vertical supply grille ensures coolness throughout the room. Easily to maintenance.
- Adjustable Fan Speed with AUTO FAN cools down the room quickly. MICROPROCESSOR enables precise temperature control up to 1 degree Celsius.
- TIME DELAY, installed safety protection system, protects and prolongs usage life of compressor by delaying it for 3 minutes before restarting.
- New slim design and new color make 40VMJ
 blended to your decor of any room. Durable anti-rust casing helps the unit last longer.
- · Washable filter enhances Indoor Air Quality.

Standard built-in drain pump with 850mm.

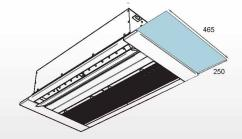
Pump head and slim body makes the installation free from limitation of story height.



Long air flow distance to reach cool air in wider room Maximum airflow can reach 12 meters



Easily to Service Front grille panel with check port (Option)

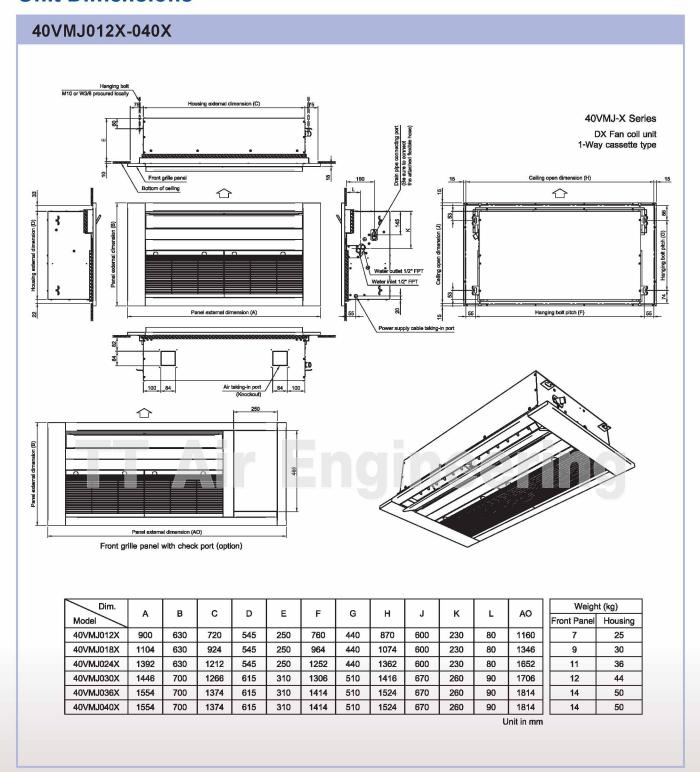


Blue fin with Epoxy and Hydrophilic coating

- Prevents dirt from sticking to the fins
- Condensation water flows and water away dirt
- Anti-corrosion caused by oxidation
- Increases the efficiency of heat exchanger



Unit Dimensions





40VMJ Series

The perfect choice for Lobby small size, meeting room, hotels and reception areas.

Specification

| Specfication (รายละเฉียดของเครื่อง) | | | 1 Way Cassette Type | | | | | | | | |
|-------------------------------------------------------------|-----------------------------------|-------------|-------------------------------------------------------|-----------------|------------------|-------------------------------------------------|------------------|------------------|------------------|------------------|--|
| | Indoor | | | 40VMJ | | | | | | | |
| Model Name(ชื่อรุ่น) | (เครื่องภายใน) | | 012X | 018X | 024X | 030X | 036X | 036X | 040X | 040X | |
| | Outdoor | | 38RLJ | | | | | | | | |
| | (เครื่องภายนอก) | | 012R100 | 018R120 | 024R120 | 030R100 | 036R100 | 036R300 | 040R100 | 040R300 | |
| Cooling Capacity (ความสามารถในการทำความเย็น) | | w. | 3,900 | 5,600 | 7,400 | 8,800 | 10,600 | 10,600 | 11,800 | 11,800 | |
| | | Btu/hr. | 13,307 | 19,107 | 25,249 | 30,026 | 36,167 | 36,167 | 40,262 | 40,262 | |
| Efficiency (ค่าประสิทธิภาพ) | COP. | w/w | 3.67 | 3.67 | 3.67 | 3.52 | 3.52 | 3.52 | 3.52 | 3.52 | |
| | EER. | Btu/hr/Watt | 12.52 | 12.52 | 12.52 | 12.01 | 12.01 | 12.01 | 12.01 | 12.01 | |
| | SEER. | Btu/hr/Watt | 13.29 | 13.29 | 13.29 | 12.75 | 12.75 | 12.75 | 12.75 | 12.75 | |
| Power Consumption (กำลังไฟฟ้า) | | w. | 1,063 | 1,526 | 2,016 | 2,500 | 3,011 | 3,011 | 3,352 | 3,352 | |
| Power Supply (ระบบไฟฟ้า) | Indoor | V/Ph/Hz | 220 / 1 / 50 | 220 / 1 / 50 | 220 / 1 / 50 | 220 / 1 / 50 | 220 / 1 / 50 | 220 / 1 / 50 | 220 / 1 / 50 | 220 / 1 / 50 | |
| | Outdoor | V/Ph/Hz | 220 / 1 / 50 | 220 / 1 / 50 | 220 / 1 / 50 | 220 / 1 / 50 | 220 / 1 / 50 | 380 / 3 / 50 | 220 / 1 / 50 | 380 / 3 / 50 | |
| Operating Current (กระแสไฟฟ้า) | Outdoor+Indoor | Amp. | 5.08 | 7.3 | 9.65 | 11.96 | 14.41 | 4.82 | 16.04 | 5.36 | |
| | Indoor | Amp. | 0.34 | 0.65 | 0.83 | 0.91 | 1.1 | 1.1 | 1.1 | 1.1 | |
| Indoor Air Circulation, Max. (ปริมาณลมหมุนเวียน) | | cfm | 400 | 600 | 800 | 1,000 | 1,200 | 1,200 | 1,400 | 1,400 | |
| Dimension - Indoor unit (HxWxD) (ขนาดของเครื่อง) | Front Grill Panel | mm. | 18 x 900 x 630 | 18 x 1104 x 630 | 18 x 1392 x 630 | 18 x 1446 x 700 | 18 x 1554 x 700 | 18 x 1554 x 700 | 18 x 1554 x 700 | 18 x 1554 x 700 | |
| | Housing | mm. | 250 x 720 x 545 | 250 x 924 x 545 | 250 x 1212 x 545 | 310 x 1266 x 615 | 310 x 1374 x 615 | 310 x 1374 x 615 | 310 x 1374 x 615 | 310 x 1374 x 615 | |
| Dimension - Outdoor unit (ขนาดของเครื่อง) | Height | mm. | 625 | 660 | 750 | 750 | 1,042 | 1,042 | 1,210 | 1,210 | |
| | Width | mm. | 855 | 905 | 905 | 905 | 905 | 905 | 905 | 905 | |
| | Depth | mm. | 285 | 335 | 335 | 335 | 335 | 335 | 335 | 335 | |
| Net Weight (น้ำหนักเครื่อง) | Indoor | kg. | 25 | 30 | 36 | 44 | 50 | 50 | 50 | 50 | |
| | Front Grill Panel | kg. | 7 | 9 | 11 | 12 | 14 | 14 | 14 | 14 | |
| | Outdoor | kg. | 43 | 50 | 56 | 64 | 74 | 74 | 93 | 93 | |
| Expansion Device Type (ชนิดของอุปกรณ์ลดแรงตันสารทำความเย็น) | | | Capillary Tube (Outdoor unit) | | | Capillary Tube (Indoor unit) | | | | | |
| Compressor Type (ชนิดคอมเพรสเซอร์) | | | Rotary | Rotary | Rotary | Rotary | Rotary | Rotary | Rotary | Rotary | |
| Refrigerant Type (ชนิดสารทำความเย็น) | | | | | | | R32 | | | | |
| Connecting Pipe | Liquid (ท่อส่ง) | inch | 1/4 | 1/4 | 1/4 | 3/8 | 3/8 | 3/8 | 3/8 | 3/8 | |
| (ขนาดท่อที่ใช้) | Suction (ท่อดูด) | inch | 1/2 | 1/2 | 1/2 | 5/8 | 5/8 | 5/8 | 5/8 | 5/8 | |
| | Coupler Style | Туре | | | | Flare Connection Type (การเขื่อมต่อแบบบานแฟลร์) | | | | | |
| | Drain O.D. (ท่อน้ำทิ้ง) | mm. | 3/4 | 3/4 | 3/4 | 3/4 | 3/4 | 3/4 | 3/4 | 3/4 | |
| Pipe Length | Standard (มาตรฐานการทดสอบ) | m. | 7.5 | 7.5 | 7.5 | 7.5 | 7.5 | 7.5 | 7.5 | 7.5 | |
| (ความยาวของท่อ) | Chargeless Pipe (น้ำยาที่เติมไว้) | m. | 15 | 15 | 15 | 15 | 15 | 15 | 15 | 15 | |
| | Refrigerant charge from factory | kg. | 0.96 | 1.20 | 1.32 | 1.72 | 2.30 | 2.30 | 2.50 | 2.50 | |
| | Minimum Pipe Length | m. | 4 | 4 | 4 | 4 | 4 | 4 | 4 | 4 | |
| Capacity Test Condition | (สภาวะการทดสอบเครื่อง) | | Indoor: 27 °C.db 19 °C.wb; Outdoor: 35 °C.db 24 °C.wb | | | | | | | | |













Wireless Remote Control F

Wired Remote Control (Option)

CARR-INTDT09 (Option)

CARR-INTDT09 Wi (Option)

38RLJ(012-036) Condensing Unit

38RLJ040 Condensing Unit

บริษัท แคเรียร์ (ประเทศไทย) จำกัด

1858/63-74 ชั้น 14, 15 ถ.เทพรัตน กม. 4.5 แขวงบางนาใต้ เขตบางนา กรุงเทพฯ 10260 โทร. 0-2090-9999 แฟกซ์: 0-2751-4778

Carrier (Thailand) Ltd.

1858/63-74 , 14th, 15th Floor, Debaratna Road, Km.4.5, Bangna Tai, Bangna Bangkok 10260 Thailand Tel. 0-2090-9999 Fax: 0-2751-4778

บริษัทษ ขอสงวนสิทธิ์ที่จะเปลี่ยนแปลงรายละเอียดข้างดัน โดยมีต้องแจ้งให้ทราบด่วงหน้า Carrier reserves the right to make changes in specifications without prior notice.





YOUR CARRIER MAN